NCEDCLOUD: CLAIM STUDENT ACCOUNT

Created By: Technology Services

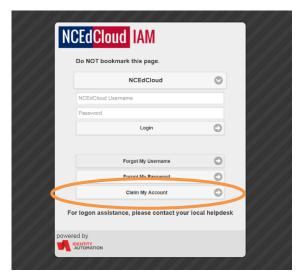
Home Base applications will be accessed with a single sign-on process offered through NCEdCloud. Applications affected include:

- Canvas
- PowerSchool
- SchoolNet

To claim your NCEDCloud (IAM) Account please follow the steps outlined below.

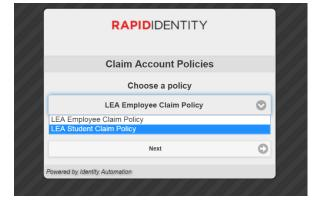
 Using Google Chrome visit Student Start up page and click "IAM Login" or type http://my.ncedcloud.org





2. Click Claim My Account.

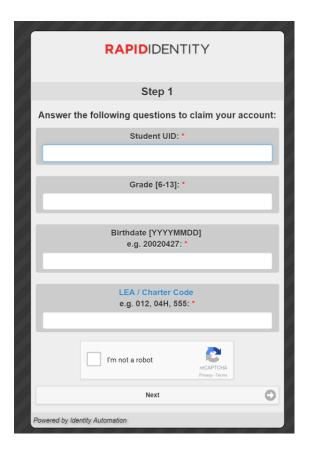
- 3. Select LEA Student Claim Policy.
- 4. Click Next



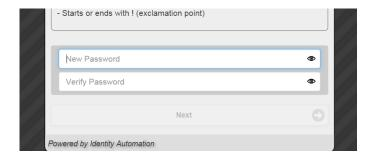
721 Brewer Drive Monroe, NC 28112 (704) 296-3143

- 5. Enter the required information.
 - Pupil Number is your **Student ID** number assigned from PowerSchool
 - Enter grade for 2015-2016 School
 Year
 - Follow the required format for Birthdate[YearMonthDay]
 - LEA/Charter Code is 900
- **6.** Click I am not a robot, if prompted, follow the instructions on the next page that appears (e.g., Select all images with salad.) and click **Verify.**

7. Click Next



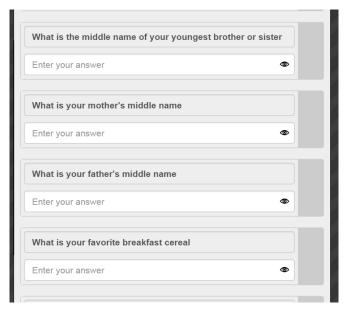
- 8. Create a new password and verify.
 - a. Note: You must type your password once on each line to ensure your passwords match.
 - **b.** Use your school assigned complex password that ends with birthday year and initials.



Technology Services Department

721 Brewer Drive Monroe, NC 28112 (704) 296-3143

9. Click Next



- 10. Answer **at least 5** of the security questions These questions will be used in the event you forget your password.
- 11. Click **Next**A confirmation page is displayed

11. Close the window. You may now log into the NCEdCloud system by visiting http://my.ncedcloud.org and use your student number and assigned password to access Canvas, PowerSchool or SchoolNet.