# 2023-24 Accountability Results

Presentation to the Union County Board of Education September, 2024

# 2023-24 Accountability Results

- ➤ All data were presented to and approved for release by the North Carolina State Board of Education.
  - ✓ Official results public release
    - https://www.dpi.nc.gov/districts-schools/testing-and-school-accountability/schoolaccountability-and-reporting/accountability-data-sets-and-reports
    - Includes data for all NC schools, including proficiency, growth, and School Performance Grades.

#### **Presentation Overview**

- ➤ North Carolina Accountability Model
- ➤ Academic Results
- ➤ School Performance Grades
- ➤ Non-Accountability Performance Indicators
- ➤ Key Accomplishments & Next Steps

# North Carolina Accountability Model

## North Carolina Accountability Model

#### **Elementary/Middle Schools**

- ➤ End-of-Grade (EOG) tests
  - ✓ Math
  - ✓ ELA/Reading
  - ✓ Science
- ➤ End-of-Course (EOC) tests
  - ✓ NC Math 1
- ➤ English Learner (EL) Progress
- >EVAAS Growth

#### **High Schools**

- ➤ End-of-Course (EOC) tests
  - ✓ NC Math 1
  - ✓ NC Math 3
  - ✓ Biology
  - ✓ English II
- ➤ English Learner (EL) Progress
- >ACT / ACT-WorkKeys
- ➤ Math Course Rigor
- **→** Cohort Graduation Rate
- **EVAAS** Growth

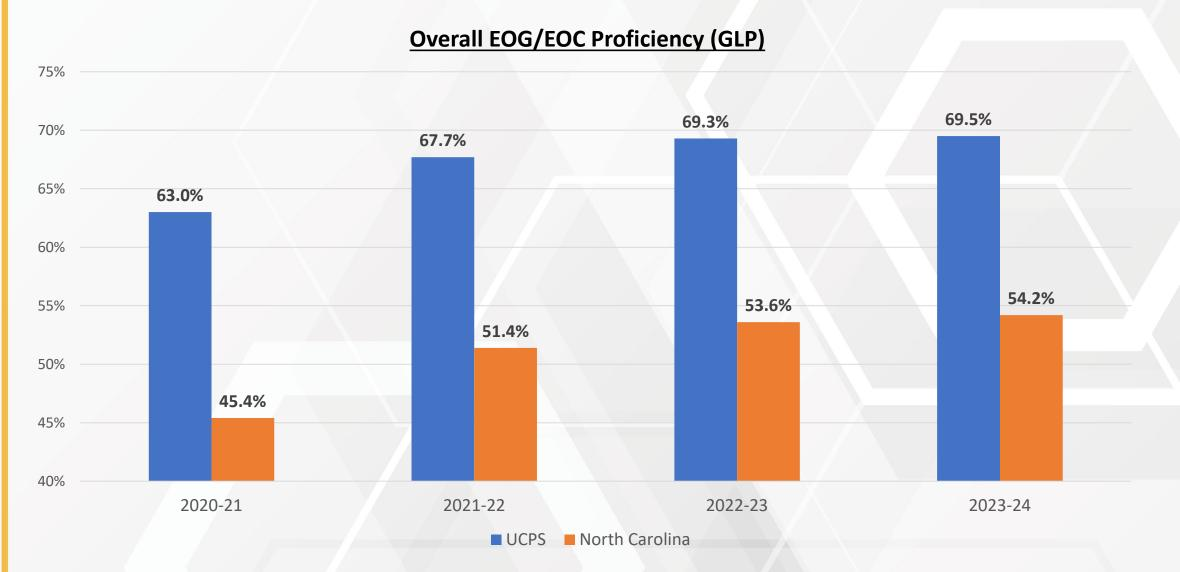
# North Carolina Accountability Model

- ➤ EOG and EOC Scoring
  - ✓ Not Proficient (previously Achievement Levels 1 & 2)
    - Limited or partial command of subject matter
  - ✓ Proficient
    - Grade Level Proficient GLP (Achievement Level 3 and above)
      - Sufficient command of subject matter
      - Used for calculating state accountability measures (e.g., School Performance Grades)
      - Included in all accountability reporting and NC School Report Cards

# North Carolina Accountability Model

- ➤ EOG and EOC Scoring
  - ✓ Not Proficient (previously Achievement Levels 1 & 2)
    - Limited or partial command of subject matter
  - ✓ Proficient
    - <u>Career and College Readiness</u> CCR (Achievement Level 4 and above)
      - Suggests the student is on track to be college and/or career ready upon graduation
      - Used for calculating federal accountability measures
      - Included in all accountability reporting and NC School Report Cards

School Year	UCPS	NC
2020-21	<b>63.0%</b> of students were GLP <b>46.5%</b> of students were CCR	<b>45.4%</b> of students were GLP <b>29.5%</b> of students were CCR
2021-22	67.7% of students were GLP 49.7% of students were CCR	<b>51.4%</b> of students were GLP <b>34.0%</b> of students were CCR
2022-23	<b>69.3%</b> of students were GLP <b>51.6%</b> of students were CCR	<b>53.6%</b> of students were GLP <b>35.7%</b> of students were CCR
2023-24	69.5% of students were GLP 52.2% of students were CCR	<b>54.2%</b> of students were GLP <b>36.2%</b> of students were CCR



	Elementary EOG Proficiency (GLP)						
School	Reading			Math			Science
Year	3	4	5	3	4	5	5
2020-21	56.2%	59.5%	58.0%	63.9%	62.2%	64.8%	71.3%
2021-22	57.2%	64.7%	59.8%	72.3%	70.9%	71.2%	76.3%
2022-23	59.6%	68.0%	61.5%	76.6%	75.2%	75.3%	78.1%
2023-24	59.1%	65.3%	64.2%	76.7%	75.2%	77.0%	79.3%

	Middle School EOG/EOC Proficiency (GLP)								
School	School		nding		Math				Science
Year	6	7	8		6	7	8		8
2020-21	60.8%	62.3%	63.3%		62.5%	63.8%	53.3%	ı	78.4%
2021-22	63.4%	63.0%	66.5%		72.2%	67.0%	63.3%	ı	84.0%
2022-23	63.9%	65.1%	64.0%		72.1%	69.8%	60.3%		79.6%
2023-24	64.9%	61.9%	65.7%		73.8%	72.9%	64.7%		80.3%

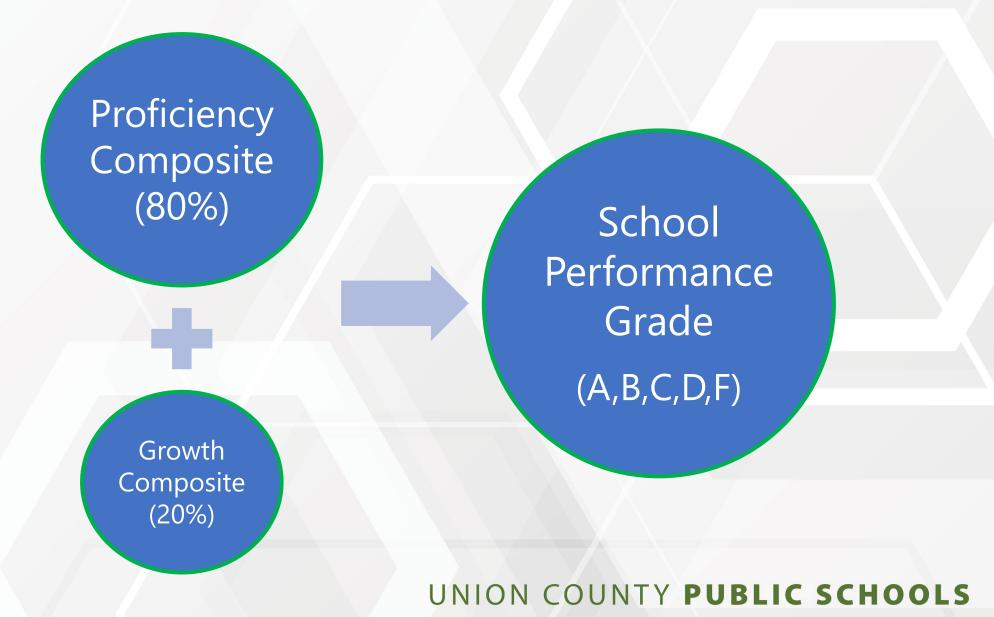
#### **High School EOC Proficiency (GLP)**

School Year	NC Math 1	NC Math 3	English II	Biology
2020-21	44.5%	65.9%	74.2%	60.7%
2021-22	50.9%	70.4%	73.3%	65.9%
2022-23	58.1%	76.5%	73.8%	66.7%
2023-24	52.6%	73.6%	75.2%	64.6%

Additional High Schoo	I Performance Indicators

School Year	The ACT	ACT-WorkKeys	Math Course Rigor	Cohort Graduation Rate
2020-21	69.1%***	76.1%	>95%	92.7%
2021-22	57.6%	66.4%	>95%	92.3%
2022-23	56.8%	69.8%	>95%	92.3%
2023-24	60.4%	69.6%	>95%	93.3%

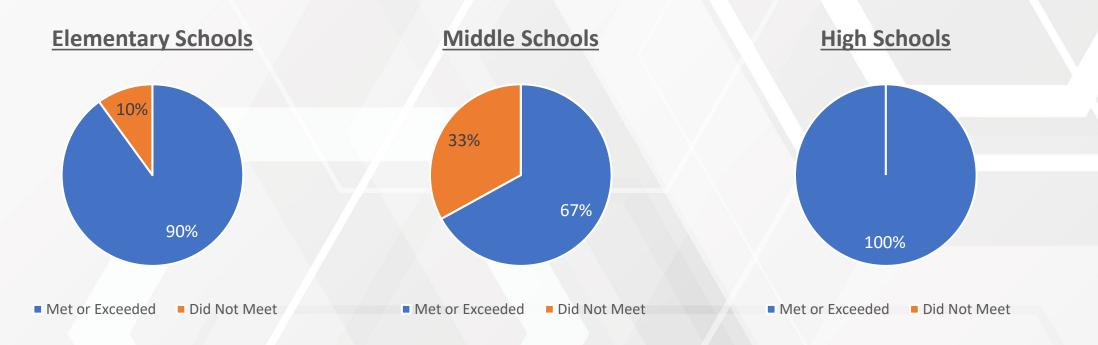
\*\*\*NC DPI changed the ACT proficiency from a composite of 17 to 19 starting with the 2021-22 school year.



- > Proficiency Composite (80%) Achievement Score
  - ✓ Grade Level Proficient (GLP) Percent of EOG/EOC scores at or above achievement level 3
  - ✓ "Proficiency" rate for additional accountability indicators at the high-school level
- ➤ Growth Composite (20%) EVAAS Growth
  - ✓ An indication of the rate students learned over the past year for the school as a whole. The standard is roughly equivalent to a year's worth of academic growth for a year of instruction.
  - ✓ Based on calculations, schools are given a designation of:
    - Exceeded, Met, or Did Not Meet Expected Growth

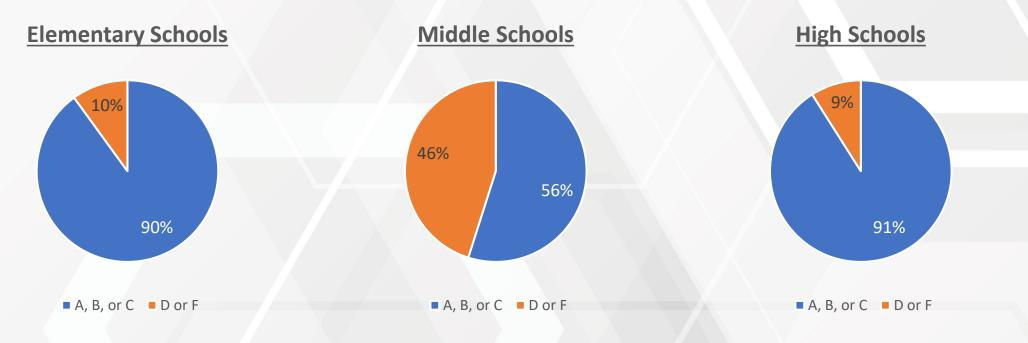
	Growth Results (EVAAS)			
School Year  Met or Exceeded Expected Growth  Did Not Meet Expected Growth				
2021-22	30 out of 50 schools (60%)	20 out of 50 schools (40%)		
2022-23	42 out of 50 schools (84%)	8 out of 50 schools (16%)		
2023-24	44 out of 50 schools (88%)	6 out of 50 schools (12%)		

	Growth Results (EVAAS)			
School Year  Met or Exceeded Expected Growth  Did Not Meet Expected Growth				
2023-24	44 out of 50 schools (88%)	6 out of 50 schools (12%)		



	School Performance Grades Results			
School Year A, B, or C D or F		D or F		
2021-22	37 out of 50 schools (74%)	13 out of 50 schools (26%)		
2022-23	42 out of 50 schools (84%)	8 out of 50 schools (16%)		
2023-24	42 out of 50 schools (84%)	8 out of 50 schools (16%)		

	School Performance Grades Results				
School Year A, B, or C D or F					
2023-24	42 out of 50 schools (84%)	8 out of 50 schools (16%)			



#### **Low Performing Schools**

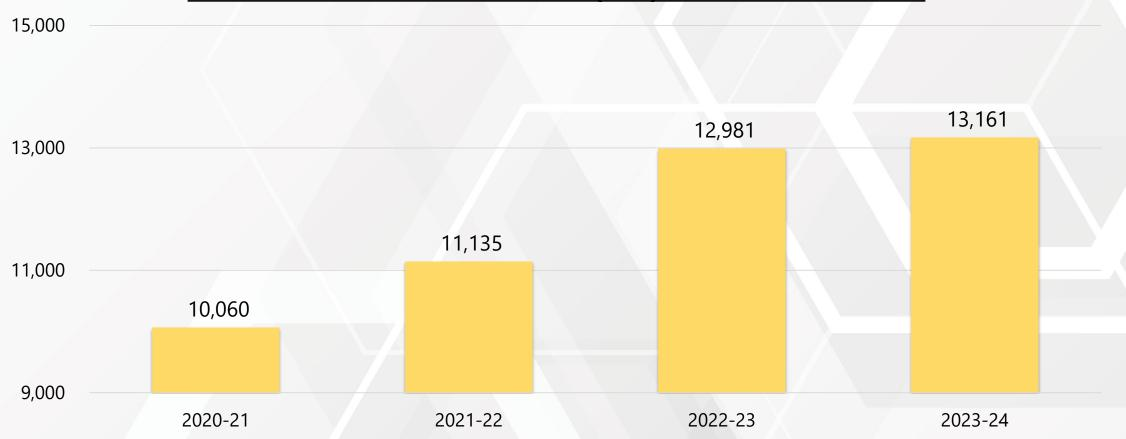
- ✓ An area from last year's EOY presentation as a "Next Step" for intervention:
  - "Further decrease the number of schools identified as Low Performing"

School Year	Number of Low Performing Schools
2021-22	13
2022-23	7
2023-24	7

# Non-Accountability Performance Indicators

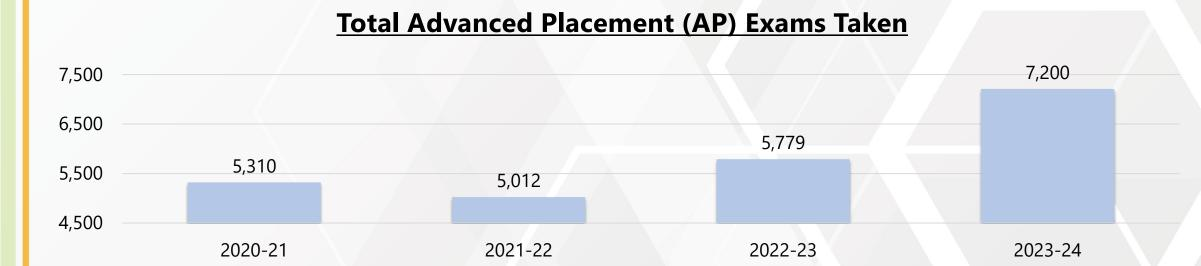
# Career and College Readiness



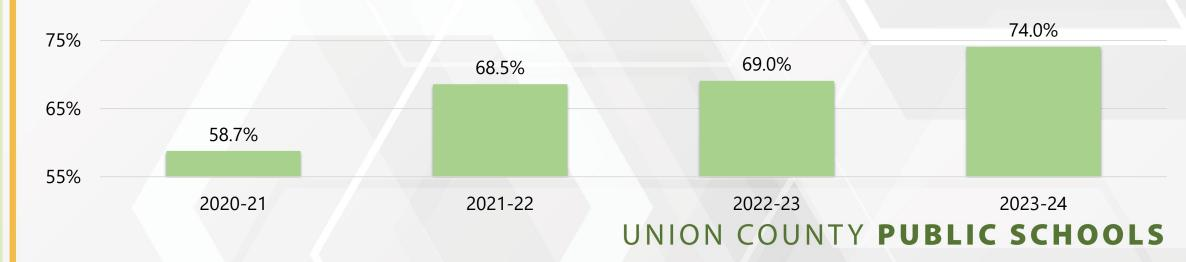


**CTE Credentials** = certifications issued by professional associations as valid proof of learning and are endorsed by business and industry as evidence of student mastery of skills required for employment and advancement in a career.

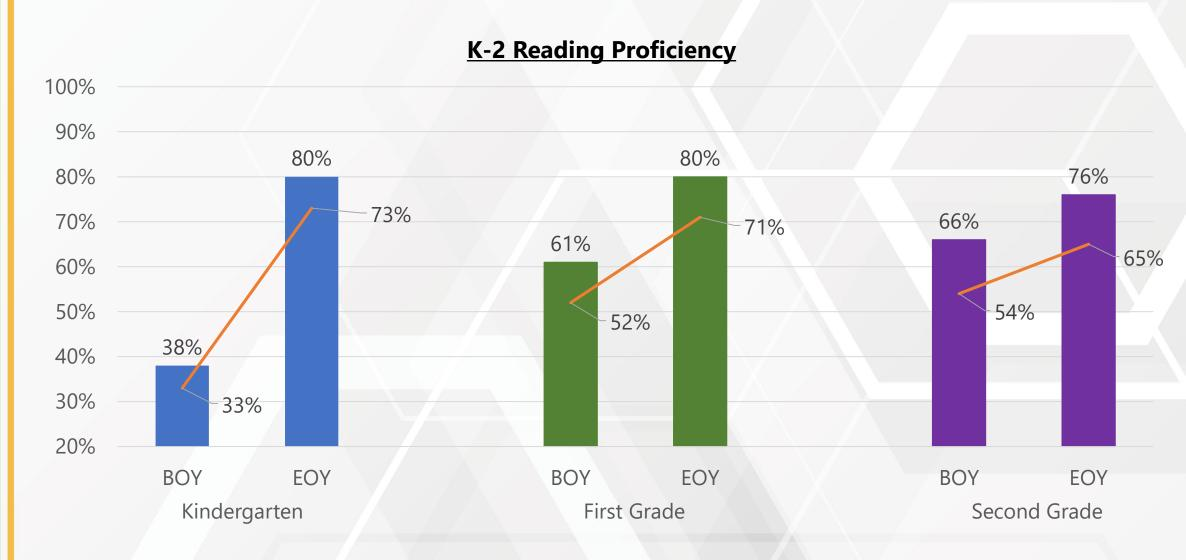
# Career and College Readiness



#### **Advanced Placement (AP) Exam Pass Rate**

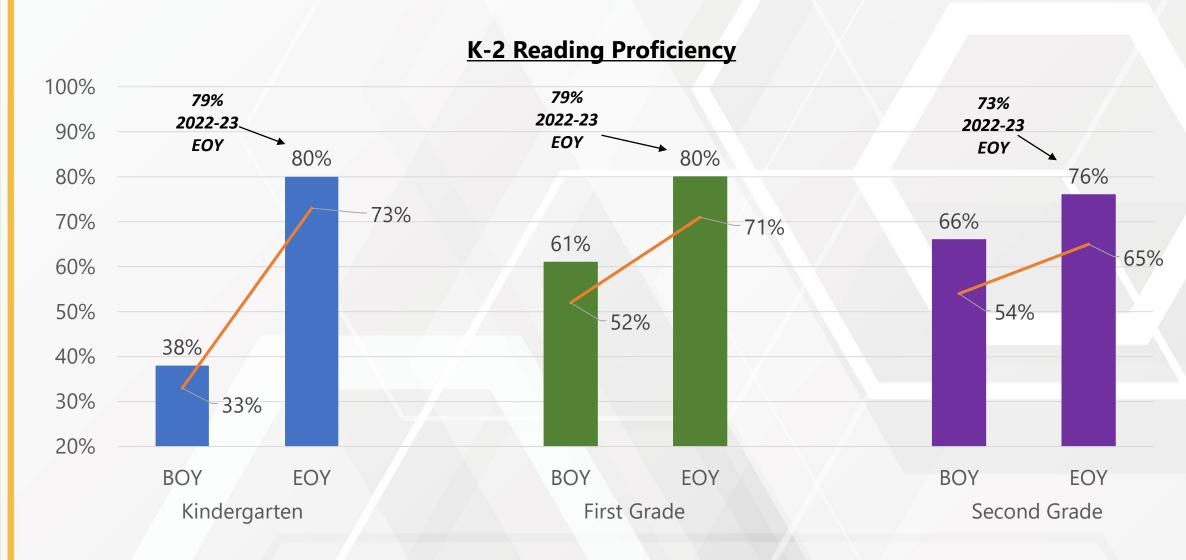


#### Additional Academic Results



(Bars represent UCPS, lines represent NC)

#### Additional Academic Results



(Bars represent UCPS, lines represent NC)

# Key Accomplishments & Wext Steps

# **Key Accomplishments**

- ➤ 84% of schools earned a *School Performance Grade* of A, B, or C, similar to last school year.
- > 88% of schools met or exceeded expected growth, up from 84% last school year.
  - ✓ 100% of high schools
- ➤ Early (K-2) reading proficiency data is consistently well above state levels, at or approaching 80% of students.
- > Data points at the highest level in UCPS history:
  - √ Total number of CTE credentials earned
  - ✓ AP exams taken and the AP exam pass rate
  - ✓ Cohort Graduation Rate.

# **Key Accomplishments**

- ➤ In comparison to the 12 largest NC districts, UCPS ranked highest on the following:
  - ➤ All Reading EOGs (3-8); All Math EOGs (3-8); All Science EOGs (5 & 8)
  - > All EOGs (3-8) Combined; All EOCs (9-12) Combined
  - ➤ All EOGs & EOCs Combined (overall proficiency)
  - > ACT Proficiency; WorkKeys Proficiency; ACT/WorkKeys Combined
  - English Learner Progress
  - > 4-Year and 5-Year Cohort Graduation Rate
- ➤ In comparison to all NC districts, UCPS ranked:
  - ➤ 2<sup>nd</sup> All EOGs & EOCs Combined (overall proficiency)
    - #1 was Chapel Hill-Carrboro City Schools (+3/10 of a percentage point)
  - ➤ 2<sup>nd</sup> ACT Proficiency
    - #1 was Chapel Hill-Carrboro City Schools

## **Next Steps**

- ➤ Continue to focus on academic performance to:
  - ✓ Further increase overall grade level proficiency on EOGs/EOCs district-wide.
  - ✓ Further decrease the number of schools that did not meet expected growth.
  - ✓ Further decrease the number of schools identified as Low Performing.
- ➤ Continue the district's turnaround plan for schools identified as *Focus Schools* for the 2024-25 school year.

# STAY CONNECTED (F)+(F)+(in)+(O) www.ucps.k12.nc.us